

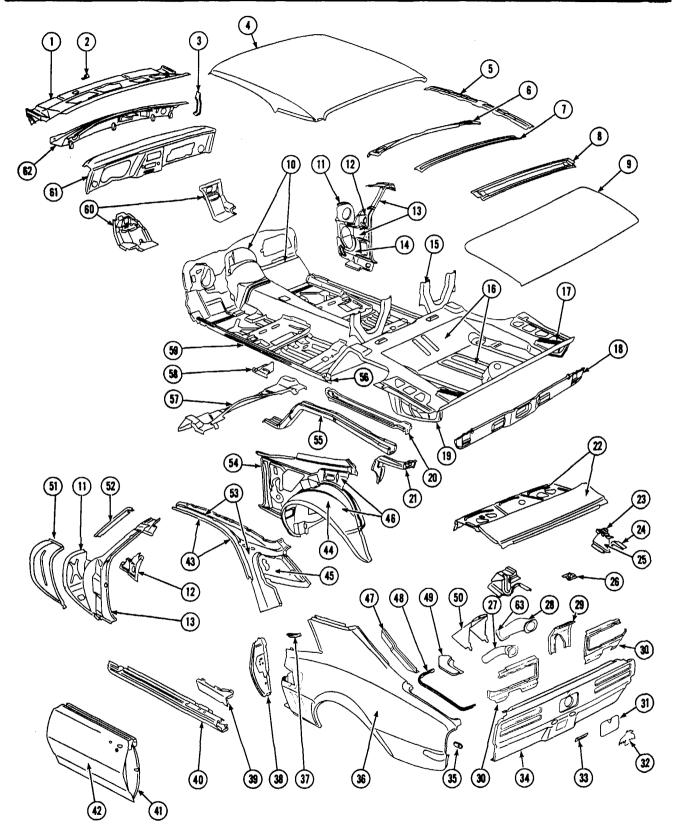
GROUP 12.000 METAL TRIMPANELS AND CLIPS

Index

1967-76 SHEET METAL

Illust. No.

2-9

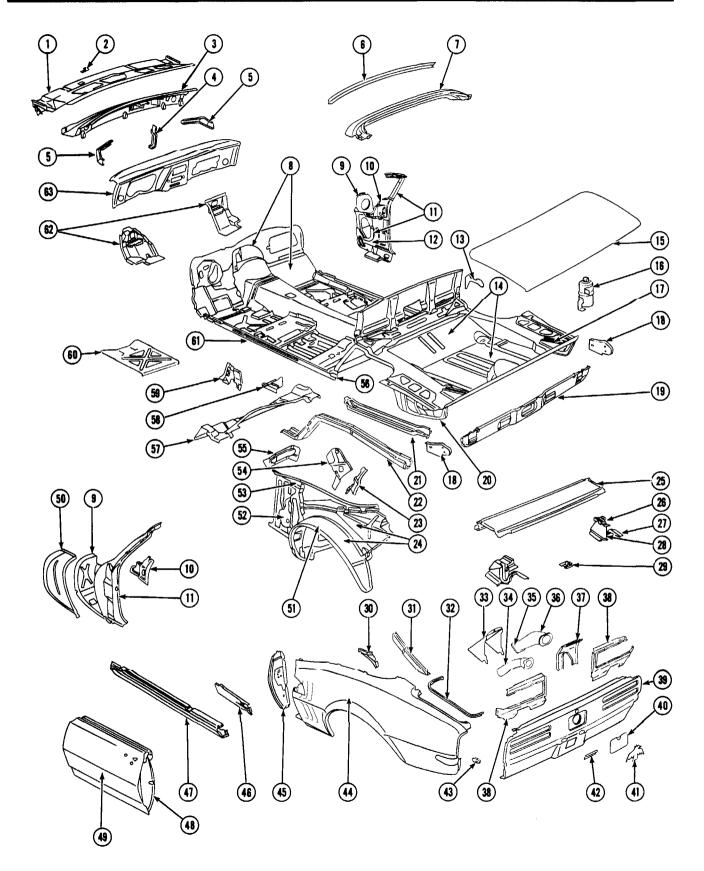


1967-69 FIREBIRD SPORT COUPE (37 STYLES) SHEET METAL



1967-69 FIREBIRD SPORT COUPE (37 STYLES) SHEET METAL

<u>Key</u>	Part Name	Group No.
	r	
	C. 1-1 D. 1	
	Center Duct	
•		
6 - FRAME ASM., Windshield I	nner Upper	12.807
7 — BOW, Roof		12.952
	ner , ,	
	60)	
11 - PANEL, Shroud Vent Duct	- Side	12,804
	ont Body Hinge Pillar to Duct	
	linge Pillar	
	dy Hinge Pillar to Duct	
16 — PAN, Rear Compartment		12.981
	er - Inner	
	O Quarter Panel	
	ompartment Pan - at Fuel Tank Part of #46)	
	ack Shelf	
23 - PIN, Compartment Lid Hing	je	12.186
	inge	
25 — SUPPORT, Compartment Lid	Hinge	12.184
27 - NECK ASM Fuel Tank Fi	Her	12.945
28 — HOSE, Fuel Tank Filler No	eck Tube Protector	12.945
29 - PLATE, Compartment Lid Lo	ock Striker Anchor	12.237
30 — POCKET, Tail Lamp Openi	ng (Part of #34)	12.943
	nk Filler	
33 — RETAINER, Rear License Pl	ate (Part of #34) (1967)	N.S.
34 - PANEL ASM., Rear End (Ir	sc. #30 & 33)	12,966
35 — SUPPORT, Rear Bumper		7.836
36 — PANEL, Rear Quarter Side	Outer	12.940 12.941
	ower Rear Corner	
39 — REINFORCEMENT, Rocker	Outer Panel	
40 - PANEL ASM., Door Openi	ng Rocker - Outer	12.934
41 - DOOR ASM., Front (Inc. 1	42)	10.351
42 — PANEL ASM., Front Door	Outer (Part of #41)	12.895
14 PANEL Wheelhouse Outer	(Part of #46)	12.944
45 — PANEL, Rear Quarter - In	ner Upper (Part of #46)	12.941
46 - PANEL ASM., Wheelhouse	(Inc. #21-44-45-53-54)	12.944
47 - BRACE, Body Lock Pillar t	o Quarter Panel	12.684
48 — GUTTER, Compartment Lid	Side Lid Opening - Upper Corner	12.940
50 - COVER, Fuel Tank Filler	Neck Tube Protector	12.945
51 - PANEL, Shroud Lower		12.804
52 — MOLDING, Windshield Pi	Har Drip	12.075
53 - RAIL ASM., Side Root (Im	e. #43 & Part of #46)	12.956
55 — RAIL ASM Rear Comparts	ment Side	12.986
56 - FILLER, Rocker Inner Pane	1 - Rear	12.934
57 - BAR ASM., Compartment F	an Cross-Front	12,981
58 — REINFORCEMENT, Floor	Pan at Rear Spring - Front	12.980
60 - BRACE ASM. Dash to Engl	ne Mount Rail (Part of #10)	12.650
61 - PANEL ASM., Instrument		10.230
62 - PANEL ASM., Shroud Ver	t Duct - Center	12.804
63 — RETAINER, Fuel Tank Fill	er Neck Tube	12.945

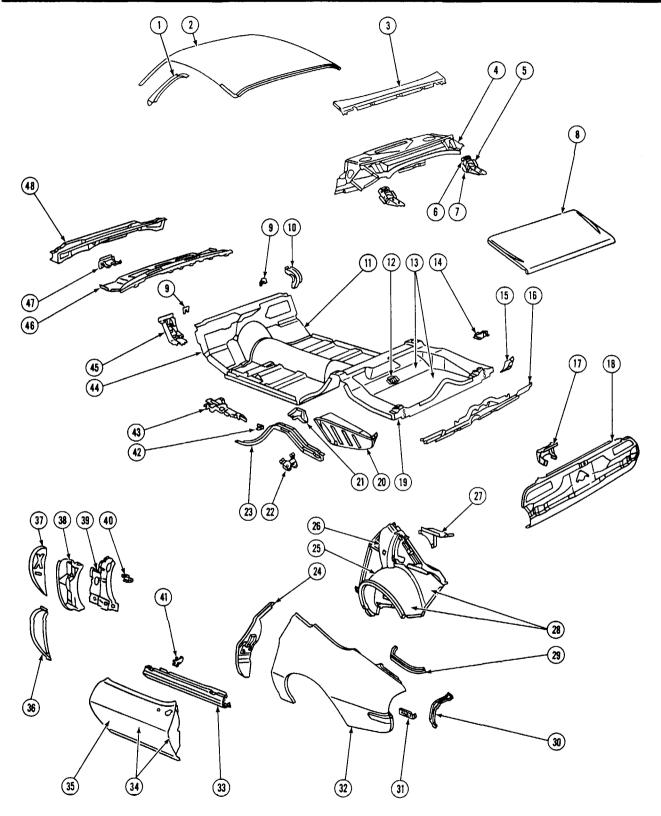


1967-69 FIREBIRD CONVERTIBLE (67 STYLES) SHEET METAL



1967-69 FIREBIRD CONVERTIBLE (67 STYLES) SHEET METAL

<u>Key</u>	Part Name	Grou	p No.
,	DANIEL ACAA Chanal Hanne	,	12,803
1 -	PANEL ASM., Shroud Upper		10.027
	PANEL ASM., Shroud Vent Duct Center		12.804
	BRACE, Instrument Panel to Center Duct		0.230
4 -	REINFORCEMENT, Shroud Vent Ctr. Duct Panel Side - at Windshield	•• '	12.804
	FRAME ASM., Windshield Inner Upper		12,807
	RAIL ASM., Front Roof		14.050
	PANEL ASM., Dash (Inc. #60)		12.804
	PANEL, Shroud Vent Duct Side		12.804
10	REINFORCEMENT ASM., Front Body Hinge Pillar to Duct		12,659
	PANEL ASM., Front Body Hinge Pillar		12.840
	REINFORCEMENT, Front Body Hinge Pillar to Rocker		12.659
13 -	REINFORCEMENT, Wheelhouse Inner Panel (Part of #23)		12.944
14 -	PAN, Rear Compartment		12.981
15 -	LID ASM., Rear Compartment		12.181
	DAMPENER ASM., Body-Rear		9.007
	SUPPORT ASM., Rear Bumper Inner		7.836
18 -	SUPPORT ASM., Compartment Pan to Rail Dampener		12.986
	RAIL, Rear End Cross		12.986
	FILLER, Compartment Pan to Quarter Panel		12.981
20 -	- REINFORCEMENT ASM., Compartment Pan at Full Tank		12.981
27 -	- RAIL ASM., Rear Compartment Side		12.986
22 -	- BRACE ASM., Folding Top Mounting Support to Wheelhouse (Part of #23)	```	12.948
23 -	- PANEL ASM., Wheelhouse (Inc. #13-22-50-51-52)	,	12.944
24 -	- PANEL ASM., Rear Compartment - Front	• •	12.971
25 -	- PIN, Compartment Lid Hinge	••	12.186
20 -	- STRAP, Compartment Lid Hinge	• •	12.187
27 -	- SUPPORT, Compartment Lid Hinge	• •	12.184
			12.981
	- SUPPORT ASM., Spare Tire Clamp Anchor Plate		12.940
30 -	- BRACE, Body Lock Pillar to Quarter Panel		12.684
31 -	- GUTTER, Compartment Lid Side	• • •	12.996
32 -	- COVER, Full Tank Filler Neck Tube Protector	• •	12,945
33 -	- NECK ASM., Fuel Tank Filler		12.945
34 -	- RETAINER, Fuel Tank Filler Neck Tube		12.945
35 -	- HOSE, Fuel Tank Filler Neck Tube Protector		12.945
27 -	- PLATE, Compartment Lid Lock Striker Anchor		12.237
38 -	- POCKET, Tail Lamp Opening (Part of #39)		12.943
30 -	- PANEL ASM., Rear End (Inc. #37 & 42)		12,966
40 -	- DOOR & HINGE, Fuel Tank Filler		12.945
41 -	- EMBLEM, Fuel Tank Filler Door		12,945
42 -	- RETAINER, Rear License Plate (Part of #38) (1967)		N.S.
43 -	- SUPPORT, Rear Bumper		7.836
44 -	- PANEL, Rear Quarter Side Outer		12.940
45 -	- REINFORCEMENT, Body Lock Pillar		12.942
46 -	REINFORCEMENT, Rocker Outer Panel - Rear		12.934
47 -	- PANEL ASM., Door Opening Rocker Outer		12,934
48.	- DOOR ASM., Front (Inc. #48)		10.351
49 -	- PANEL ASM., Front Door Outer (Part of #47)		12.895
50	PANEL, Shroud Lower		12.804
51 -	PANEL, Wheelhouse Outer (Part of #23)		12.944
52	PANEL, Rear Quarter Inner Front (Part of #23)		12.941
53	- PANEL, Rear Quarter Inner Rear (Part of #23)		12.941
54	- SUPPORT, Folding Top Mounting		12.948
55	- BRACE, Body Lock Pillar to Folding Top Mounting Support		12.68
56	- FILLER, Rocker Inner Panel - Rear		12.93
57	- BAR ASM., Compartment Pan Cross - Front		12.98
58	- REINFORCEMENT, Floor Pan at Rear Spring - Front		12.98
59	- BRACE, Body Lock Pillar to Floor Pan		12.68
60	- REINFORCEMENT, Floor Panel		12.98
13	- PANEL Rocker Inner		12.93
62	- BRACE ASM., Dash to Engine Mount Rail (Part of #61)		12.65
43	- PANEL ASM Instrument		10.23

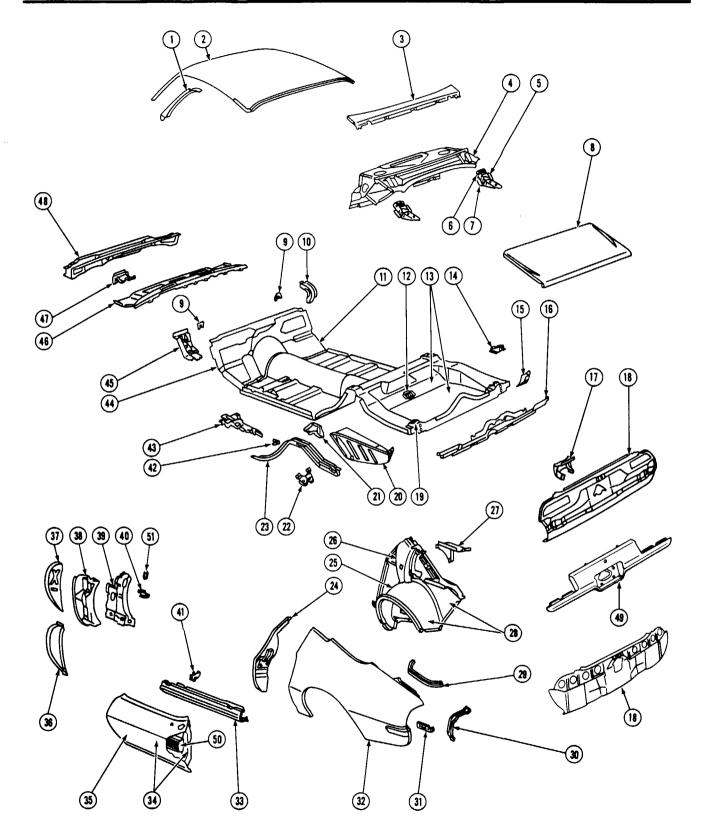


1970-75 FIREBIRD SHEET METAL



1970-75 FIREBIRD SHEET METAL

Key	Description	Group
1 -	PANEL ASM., Front Body Hinge Pillar (Part of #2)	12,840
	PANEL ASM., Roof (Incl. #1)	12.810
	PANEL ASM., Compartment - Front	12,971
4	PANEL ASM., Rear Seat to Back Window (Incl. #5-6-7)	12,971
5	STRAP, Rear Compartment Lid Hinge (Part of #4)	12.187
6 -	PIN, Rear Compartment Lid Hinge (Part of #4)	12.186
7 -	SUPPORT, Rear Compartment Lid Hinge (Part of #4)	12.184
8 ~	LID ASM., Rear Compartment	12.181
9 -	SUPPORT ASM., Front Fender - On Dash	8.141
	DEFLECTOR, Shroud Air Conditioning Blower Water - Right Side	12,804
	PANEL ASM., Dash (Incl. #45)	12.804
	SUPPORT, Spare Tire Clamp Anchor Plate	12.981
	PAN ASM., Rear Compartment (Incl. #16-19-23)	12.981
	SUPPORT, Center Bumper On Compartment Pan	7,836
	EXTENSION, Rear End Cross Rail to Quarter Panel Filler	12,986
16 —	RAJL, Rear End Cross (Part of #13)	12.986
	PLATE, Rear Compartment Lid Lock Anchor - Body Side	12.237
	PANEL, Rear End	12,966
19	SUPPORT, Rear Bumper Outer Mounting (Part of #13)	7,836
	FILLER, Rear Compartment Pan to Quarter Panel	12,981
	HOUSING ASM., Rear Shock Absorber (Part of #23)	12,986
	SUPPORT, Stabilizer Bar On Compartment Side Rail	12.986
	RAIL ASM., Rear (Compartment Pan (Part of #13)	12.986
	REINFORCEMENT, Body Lock Pillar	12.942
	PANEL, Wheelhouse Outer (Part of #28)	12,944
	BRACE, Quarter Inner Upper to Wheelhouse (Part of #28)	12.941
	EXTENSION, Rear Seat to Back Window Panel (Part of #28)	12,971
	PANEL ASM., Wheelhouse (Incl. #25-26-27)	12,944
	GUTTER, Rear Compartment Lid Side	12.996
	FILLER, Quarter Outer Panel - At Tail Lamp	12.940
	SUPPORT, Rear Bumper - On Quarter Panel	12,940
	PANEL, Rear Quarter - Outer	12,940
	PANEL, Rocker Outer	12.934
	DOOR ASM., Front (Incl. #35)	10.351
	PANEL ASM., Front Door Outer (Part of 34)	12.895
	PANEL, Shroud Lower	12.804
	PANEL, Shroud Vent Side Duct - Front	12.804
	- PANEL ASM., Front Body Hinge Pillar - Lower	12,840
	- PANEL ASM., Shroud Vent Duct - Side	12.804
	SUPPORT ASM., Inst. Panel End	10.230
	PLATE, Rocker Outer Panel Baffle - Right Side	12,934
	SUPPORT, Parking Brake Cable - On Rail (Part of #23)	4.785
	- REINFORCEMENT ASM., Floor Pan At Rear Spring - Front (Part of #23)	12,986
	- PANEL ASM., Rocker - Inner	12.934
	- BRACE ASM., Dash to Engine Mount Rail (Part of #11)	12,650
	- PANEL ASM., Shroud Upper & Instrument	12,804
	- PLATE ASM., Steering Column Support Anchor - Lower	6.760
48 -	- PANEL ASM., Shroud Vent Center Duct	12,804



1976 SHEET METAL



1976 SHEET METAL

	1970 SHEET METAL	
1.	PANEL ASM., Front Body Hinge Pillar (Part of #2)	12.840
2.	PANEL ASM., Roof (Incl. #1)	12.810
3.	PANEL ASM., Compartment-Front	12.971
4.	PANEL ASM., Rear Seat to Back Window (Incl. #5-6-7)	12.971
5.	STRAP, Rear Compartment Lid Hinge (Part of #4)	12.187
6.	PIN, Rear Compartment Lid Hinge (Part of #4)	12.186
7.	SUPPORT, Rear Compartment Lid Hinge (Part of #4)	12.184
8.	LID ASM., Rear Compartment	12,181
9.	SUPPORT ASM., Front Fender-On Dash	8.141
10.	DEFLECTOR, Shroud Air Conditioning Blower Water-Right Side	12.804
	PANEL ASM., Dash (Incl. #45)	12.804
11.	SUPPORT, Spare Tire Clamp Anchor Plate	12.981
12.		12.981
13.	PAN ASM., Rear Compartment (Incl. #16-19-23)	7.836
14.	SUPPORT, Center Bumper on Compartment Pan	12.986
15.	EXTENSION, Rear End Cross Rail to Quarter Panel Filler	
16.	RAIL, Rear End Cross (Part of #13)	12.986
17.	PLATE, Rear Compartment Lid Lock Anchor-Body Side	12.237
18.	PANEL, Rear End	12.966
19.	SUPPORT, Rear Bumper Outer Mounting (Part of #13)	7.836
20.	FILLER, Rear Compartment Pan to Quarter Panel	12.981
21.	HOUSING ASM., Rear Shock Absorber (Part of #23)	12.986
	PLATE, Rear Shock Absorber Mounting	12.981
22.	SUPPORT, Stabilizer Bar on Compartment Side Rail	12.986
23.	RAIL ASM., Rear Compartment Pan (Part of #13)	12.986
24.	REINFORCEMENT, Body Lock Pillar	12.942
25.	PANEL. Wheelhouse Outer (Part of #28)	12.944
26.	BRACE, Quarter Inner Upper to Wheelhouse (Part of #28)	12.941
27.	EXTENSION, Rear Seat to Back Window Panel (Part of #28)	12.971
28.	PANEL ASM., Wheelhouse (Incl. #25-26-27)	12.944
29.	GUTTER, Rear Compartment Lid Side	12.996
30.	FILLER, Quarter Outer Panel-At Tail Lamp	12.940
31.	SUPPORT, Rear Bumper-On Quarter Panel	12.940
32.	PANEL, Rear Quarter-Outer	12.940
33.	PANEL, Rocker Outer	12.934
34.	DOOR ASM., Front (Incl. #35)	10.351
3 5 .	PANEL ASM., Front Door Outer (Part of #34)	12.895
36.	PANEL, Shroud Lower	12.804
30. 37.	PANEL, Shroud Vent Side Duct-Front	12.804
37. 38.	PANEL ASM., Front Body Hinge Pillar-Lower	12.840
39.	PANEL ASM., Shroud Vent Duct-Side	12.804
40.	SUPPORT ASM., Inst. Panel End	10.230
	PLATE, Rocker Outer Panel Baffle-Right Side	12.934
41.	SUPPORT, Parking Brake Cable-On Rail (Part of #23)	4.785
42.	REINFORCEMENT ASM., Floor Pan at Rear Spring-Front (Part of #23)	12.986
43.	PANEL ASM., Rocker-Inner	12.934
44.	BRACE ASM., Dash to Engine Mount Rail (Part of #11)	12.650
45.	BHACE ASM., Dash to Engine Wount hall [Fait of # 11]	12.804
46.	PANEL ASM., Shroud Upper & Instrument	6.760
47.	PLATE ASM., Steering Column Support Anchor-Lower	12.804
48.	PANEL ASM., Shroud Vent Center Duct	12.966
49.	PANEL, Rear End Finish	12.895
50.	BAR, Front Door Outer Panel	12.894
51.	COVER, Shroud Duct Rear Panel Access Hole	12.004